

European Banks - Credit Update

- Draft Taxonomy criteria risk being too lenient in meeting low carbon economy targets while green covered bond issuers face overregulation which could significantly hit green issuance.
- ECB permits resumption of dividend payouts for euro area banks under narrow guardrails.
- Issuers expected to take advantage of stable funding conditions in early January 2021 following favorable policy announcements before adverse economic reality catches up with markets.

William Hahn Credit Analyst +44 20 7597 8355 William.Hahn@uk.daiwacm.com

EU Taxonomy risks missing the mark

The EU Commission has come under pressure after it launched a month-long consultation on its draft delegated regulation covering two of the six technical screening criteria (TSC) that would determine which economic activities qualify as environmentally sustainable under the overarching EU Taxonomy regulation. By the end of the consultation period on 18 December it had drawn criticism for deviating from science-based thresholds intended to prevent greenwashing, by softening requirements on biofuels, and giving in to political and industry pressure. The Commission generally follows recommendations from its technical expert group (TEG) but there remain differences in approach, particularly in relation to activities in transition to a low carbon economy and real estate standards. Any deviations from proposed TSCs are potentially contentious as they are introduced by the EU Commission through delegated acts that do not require approval from the EU Parliament or council.

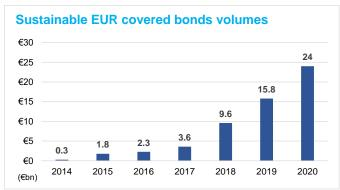
For mortgage-backed green covered bond issuers the draft Taxonomy places stringent requirements on eligible collateral. The wording states that buildings built before 2021 require an 'A grade' energy performance certificate (EPC) to qualify as being sustainable. However, what constitutes the highest EPC varies vastly across Europe and only makes up 1-2% of existing real estate stock. The current framework underlying all green issuance is that 15% of the most energy efficient properties enter a dynamic cover pool which continually replaces older properties with new efficient ones, naturally evolving to a higher EPC standard over time. Prior to the Commission's draft proposal the TEG had suggested that the tested 15% approach would continue to be applied but an

Sustainable EUR Covered Bond Issuers*	Maturity Date	Issuer Domicile
Nord LB Luxembourg	Jan-25	Luxembourg
KHFC (Social)	Feb-25	Korea
CAFFIL (Social)	May-25	France
KHFC (Social)	Jul-25	Korea
Kookmin (Sustainable)	Jul-25	Korea
Sparebank Vest	Jun-27	Norway
Sparebank 1	Sep-27	Norway
Sparebank 1	Sep-27	Norway
Berlin Hyp	Jul-28	Germany
Societe Generale SFH	Feb-30	France
BPCE SFH	May-30	France
Berlin Hyp	Sep-30	Germany

Source: Bloomberg; *Green if not otherwise denoted

unforeseen shift to a unified 'A-grade' EPC will likely make most mortgage-backed bonds Taxonomy non-compliant. Without sufficient eligible assets in this space, the number of green covered bond and senior unsecured programmes may collapse from what is currently a EUR80bn market. The EU risks running counter to what it intends to achieve with the Taxonomy, namely fostering a market for sustainable finance.

According to Bloomberg data, sustainable euro benchmark covered bonds are predominantly green with an outstanding volume of EUR24bn (+52% yoy) representing less than 5% of the global euro benchmark market. Nevertheless, primary issuance volumes continued rising to EUR8.2bn during 2020 (+32% yoy), contrasted by the fall in the wider primary EUR96bn benchmark covered bond market (-29% yoy) during the same year. The strict requirements under the draft Taxonomy and continued favourable funding conditions offered under the ECB's T-LTRO III programme will likely contribute to the reduction of euro benchmark covered bond issuances during 2021. However, due to the overall



Source: Bloomberg

high demand for green bonds we anticipate further growth in sustainable covered bond issuances, albeit at a slower pace. Green issuers will continue issuing under their existing frameworks as the Taxonomy is only intended to create common standards and clarity on core features of sustainability, remaining a descriptive tool under which investors are required to describe their activities and make disclosures. Following the end of the consultation period, the EU is operating under a tight timeline to review any feedback received and intends to finalise the Taxonomy by end-2020, providing only little time for revision.



Restrictive ECB dividend policy credit positive for sub-debt

Following last week's ECB meeting, euro area banks may resume dividend payments and share buybacks as of January 2021 subject to a narrow framework. Payments shall not exceed the lesser of 15% of the respective bank's aggregate 2019 and 2020 profits; or 20bps of its 2020 CET1. The prohibition of interim dividend distributions from 2021 profits will remain in place until end-September 2021. Given the limited possibilities to return equity to shareholders and the resulting small impact on capital, this will protect bank capital ratios in the near term but arguably more importantly will support subordinated debt holders. Spreads of Tier 2 and AT1 tightened noticeably on the news. EBA data shows that average capitalisation levels for European banks were robust as at 1H20 with fully-loaded CET1 standing at 14.7%, benefitting from regulatory forbearance. The ECB together with local regulators permitted the discontinuation of the countercyclical buffer and allowed P2R to be satisfied with AT1 and Tier 2, freeing up regulatory capital of EUR150bn. These changes led to a sizeable increase in AT1 issuance of some EUR17bn during 2020, up from just EUR8bn in 2019. Nevertheless, we expect capital ratios to be challenged in 2021 as the pandemic induced economic decline will lead to RWA inflation and higher credit costs from IFRS9 provisioning.

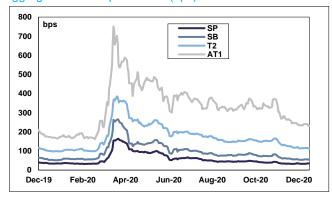
Primary and secondary markets

Primary market activity in EUR and USD was non-existent last week. This far into December investors have closed their books as financial market activity has slowed. Looking towards next year we expect issuers to frontload much of their senior unsecured requirements, taking advantage of benign funding conditions following major policy announcements by the Fed, BoE and ECB with limited scope for further tightening in the short term. Investment grade, core European issuers are likely to select longer durations to avoid offering investors negative yields while UK banks may opt to frontload their funding plans over fears of a deteriorating economic outlook. By 1H21 however, we could see spreads widen again when the adverse effect of the second wave becomes more apparent in the form of corporate defaults and rising non-performing loan volumes on bank balance sheets, laying bare the economic reality of the pandemic. As mentioned above, covered bond issuance will likely be reduced against previous years as the T-LTRO III funding programme provides favourable funding conditions, giving preference to unsecured lending over collateralised bonds.

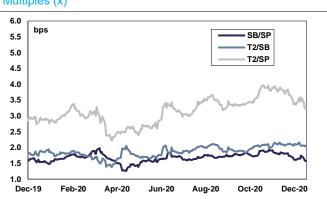
Secondary spreads tightened on the whole, following the policy announcement from the ECB with regards to upsizing of the PEPP programme, and the extension and slight loosening of financial conditions via the T-LTRO III offerings. Limited capital outflows from restrictive dividend pay-out rules from both the ECB and the BoE further helped tighten junior spreads while last week's BoE's Monetary Policy Committee meeting kept the Bank Rate at 0.1% and extended the SME term funding scheme (TFSME) by six months. Influenced by the above, EUR spreads closed the week 0.9bps and 4.6bps tighter on SNP and Tier 2 but slightly wider on SP (+0.8bps). In the USD market the tightening was more pronounced with USD SP tighter by 1.9bps while SNP and Tier 2 were down by 4bps and 8bps respectively. The short-term outlook remains steady but with limited scope for tightening from a policy perspective. We would expect to see broad-based widening once the economic impact of the pandemic becomes more visible.

Western European Banks EUR Spreads and Yields

Aggregate EUR Z-spread LTM (bps)



Multiples (x)



Source: Bloomberg, Daiwa Capital Markets Europe, SP = Senior Preferred/Senior OpCo: SB = Senior Non- Preferred/ Senior HoldCo: T2= Tier 2: AT1 = Additional Tier 1. All figures based on Z to worst spread of public benchmark issuances.



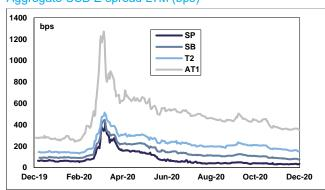
Selected Names

	Sr Preferred/Sr OpCo					Sr Non-Preferred/Sr HoldCo						Tier 2					
	Dur	Yield	Z	Z 5D∆	Z YTD	Dur.	Yield	Z	Z 5D∆	Z YTD	Dur.	Yield	Z	Z 5D∆	Z YTD		
Commerz	5.5	0.1	53.7	0.9	0.7	4.0	0.3	73.8	-1.4	-3.5	4.7	1.8	217.2	-17.0	17.5		
Barclays	3.3	0.2	61.7	2.6	18.2	2.9	0.1	56.6	-6.8	-4.9	2.1	1.0	143.5	-15.9	-26.7		
BBVA	4.4	-0.1	33.2	-0.1	-4.0	4.0	0.1	51.8	-2.7	-7.7	5.5	0.9	132.7	-7.2	15.0		
BFCM	4.2	-0.2	28.9	1.3	-4.7	8.9	0.4	64.8	-1.0	2.4	4.9	0.4	80.7	-0.8	-5.1		
BNPP	2.1	-0.3	21.3	1.9	0.0	4.8	0.2	59.3	-1.0	0.3	4.6	0.6	99.0	-1.4	10.3		
BPCE	3.4	-0.2	29.2	0.6	0.7	4.6	0.1	55.0	-0.7	0.4	2.4	0.2	59.3	-1.7	-0.8		
Credit Ag.	3.2	-0.1	32.3	1.5	-3.0	5.7	0.1	54.1	-0.8	0.8	4.7	0.9	118.3	-3.2	3.9		
Credit Sui.	5.5	0.1	53.7	0.9	0.7	5.4	0.3	65.2	-0.6	0.4	5.7	1.2	161.0	-5.4	3.4		
Danske	2.4	-0.2	27.2	2.7	-7.5	2.4	0.1	56.0	3.2	-15.8	3.7	0.9	134.9	3.9	-12.9		
Deutsche	2.7	0.0	44.1	1.0	-22.2	3.8	0.6	109.6	-1.0	-55.8	4.5	2.0	243.9	-15.5	-21.7		
DNB	2.9	-0.2	25.0	1.4	-6.0	3.7	0.2	60.5	7.1	22.8	1.7	0.0	46.9	-0.1	-14.0		
HSBC	3.4	-0.1	34.8	1.1	-2.3	3.3	0.0	45.1	-0.6	-3.1	5.5	0.4	79.3	-1.3	-6.1		
ING	1.2	-0.4	6.9	1.1	-10.7	4.4	0.0	45.5	-0.6	-5.1	3.7	0.6	104.1	-3.7	5.5		
Intesa	4.2	0.1	56.1	-1.1	-22.7						5.2	1.7	209.3	-6.9	31.3		
Lloyds	2.8	-0.3	19.7	1.2	-11.6	3.7	0.2	63.3	-3.9	1.6	2.7	0.7	114.1	-8.6	-2.0		
Nordea	4.0	-0.2	23.6	1.7	-4.9	2.5	-0.2	25.4	0.8	-12.7	0.7	0.3	66.3	-5.2	8.6		
Rabobank	2.4	-0.3	16.5	0.5	3.1	5.8	-0.1	34.9	-0.2	-2.4	1.7	0.0	42.9	-0.3	-3.8		
RBS	3.2	0.0	42.9	1.0	0.8	5.8	-0.1	34.9	-0.2	-2.4	1.7	0.0	42.9	-0.3	-3.8		
Santander	3.5	-0.1	35.0	0.4	0.5	4.9	0.2	62.3	-1.8	-0.5	5.5	0.7	111.7	-4.2	1.7		
San UK	2.6	-0.2	25.3	0.5	-5.9	2.5	0.1	63.6	-3.9	5.1	5.5	0.7	111.7	-4.2	1.7		
SocGen	1.5	-0.3	21.2	0.3	-6.0	5.9	0.4	76.7	-1.8	2.9	3.1	0.5	98.4	-3.9	7.7		
StanChart	3.8	-0.1	40.0	1.3	-12.3	5.5	0.2	64.1	-7.2	-10.2	3.2	0.7	109.6	-2.9	31.8		
Swedbank	4.3	-0.1	38.6	0.8		3.8	0.0	47.7	3.5	-16.4	5.7	0.5	98.9	4.9	-1.8		
UBS	2.0	-0.3	20.2	0.6	-6.9	3.2	0.0	47.5	0.0	1.8	0.4	0.9	81.2	6.4	-130.3		
UniCredit	3.7	0.3	68.9	-1.5	-16.3	4.3	0.9	130.4	-3.8	-23.4	2.9	1.9	232.1	-8.8	4.6		

Source: Bloomberg, Daiwa Capital Markets Europe. Dur.= Duration. Yield= Yield to worst (%). Z = Z-Spread to Worst (bps). $Z = 5D\Delta = 1$ ast 5 days Z-spread net change (bps). Z = 2-Spread to date Z-Spread net change (bps). Blank cells represent lack of statistically significant data. Figures may not be representative of the whole market.

Western European Banks USD Spreads and Yields

Aggregate USD Z-spread LTM (bps)



Multiples (x)



Source: Bloomberg, Daiwa Capital Markets Europe. SP = Senior Preferred/Senior OpCo; SB = Senior Non- Preferred/ Senior HoldCo; T2= Tier 2; AT1 = Additional Tier 1. All figures based on Z to worst spread of public benchmark issuances.



Selected Names

	Sr Preferred/Sr OpCo						Sr Non-F	Preferred/	Sr HoldC	ю	Tier 2					
	Dur.	Yield	Z	Z 5D∆	Z YTD	Dur	Yield	Z	Z 5D∆	Z YTD	Dur.	Yield	Z	Z 5D∆	Z YTD	
Barclays	2.3	0.5	24.9	-8.6	-27.8	4.1	1.3	91.8	-6.1	-12.3	5.6	2.5	182.8	-14.5	-10.4	
BFCM	2.4	0.5	32.2	-1.5	-24.7	4.1	1.3	91.8	-6.1	-12.3	5.6	2.5	182.8	-14.5	-10.4	
BNPP	2.1	0.4	17.2	-4.2	-19.1	4.0	1.1	75.4	-6.7	-12.0	5.2	1.7	116.4	-10.5	-25.0	
BPCE	2.6	0.6	43.8	-2.3	-14.9	4.2	1.0	54.1	-2.8	-16.5	3.3	1.3	95.0	-4.5	-18.3	
Credit Ag.	2.2	0.5	26.5	1.5	-23.6	2.9	1.0	44.9	-3.5	-21.5	6.5	2.1	130.2	-3.8	5.1	
Credit Sui.	2.3	0.4	29.2	-1.7	-12.6	4.1	1.2	71.7	-3.1	-10.9	2.5	1.9	148.5	-3.9	-38.7	
Danske	1.9	0.6	39.0	0.1	-42.2	2.6	1.1	85.0	-0.6	-18.1	2.5	1.9	148.5	-3.9	-38.7	
Deutsche						3.4	1.5	88.7	-4.5	-45.1	6.4	3.3	287.0	-5.8	-60.1	
HSBC	3.6	1.2	88.2	-2.3	-20.3	4.5	1.3	81.1	-6.3	-14.1	10.8	3.0	175.9	-5.9	22.7	
ING	3.6	1.2	88.2	-2.3	-20.3	4.4	1.1	67.2	-1.6	-24.2	2.3	1.5	119.3	-1.3	-8.2	
Intesa	3.3	1.4	108.3	-2.9	-40.1	4.4	1.1	67.2	-1.6	-24.2	3.8	2.6	220.7	-20.1	-20.1	
Lloyds	4.1	1.0	67.5	-0.5	1.6	3.3	1.1	71.3	-5.5	-19.6	4.7	1.7	123.6	-7.9	-5.7	
Nordea	3.5	0.6	27.2	0.7		2.6	0.7	43.7	-1.9	-38.7	1.7	0.8	47.5	-0.1	-29.6	
Rabobank	2.0	0.4	17.6	-0.3	-21.0	3.9	0.8	46.0	-4.0	-25.3	4.6	1.3	85.7	-2.4	-9.3	
RBS	2.0	0.4	17.6	-0.3	-21.0	3.9	0.8	46.0	-4.0	-25.3	4.6	1.3	85.7	-2.4	-9.3	
Santander	5.4	1.3	76.9	-6.7	-10.1	4.9	1.5	96.6	-4.6	-23.5	6.6	2.1	142.0	-9.5	3.5	
San UK	3.0	0.7	48.4	-4.8	-13.3	2.7	1.0	78.4	-2.1	-27.4	4.2	2.2	164.3	-7.6	0.5	
SocGen	4.4	0.9	53.4	1.3		3.8	1.3	88.1	-2.5	-9.7	4.2	1.9	147.5	-2.9	5.8	
StanChart	0.5	0.8	44.7	-3.5	-207.7	3.5	1.3	94.7	-8.3	-14.5	5.3	2.3	185.7	-6.9	19.3	
UBS	9.4	1.4	62.7	-1.0	8.2	4.3	1.1	68.2	-4.6	-18.1	5.3	2.3	185.7	-6.9	19.3	
UniCredit	1.9	1.4	120.2	-3.6	-28.6	3.6	1.7	131.9	-2.5	-20.1	5.9	4.3	341.7	-16.8	-0.3	

Source: Bloomberg, Daiwa Capital Markets Europe. Dur. = Duration. Yield= Yield to worst (%). Z = Z-Spread to Worst (bps). $Z = SD\Delta = I$ ast 5 days Z-spread net change (bps). Z = I yrd ode Z-spread net change (bps). Z = I yrd of the whole market.



Credit Research

Key contacts

London Head of Research Financials, Supras/Sovereigns & Agencies	Chris Scicluna William Hahn	+44 20 7597 8326 +44 20 7597 8355
Research Assistant	Katherine Ludlow	+44 20 7597 8318
Tokyo Domestic Credit Chief Credit Analyst Electronics, Automobiles, Non-Banks, Real Estate, REIT Chemicals, Iron & Steel	Toshiyasu Ohashi Takao Matsuzaka Kazuaki Fujita	+81 3 5555 8753 +81 3 5555 8763 +81 3 5555 8765
International Credit Non-Japanese/Samurai, European Sovereigns Non-Japanese/Samurai	Hiroaki Fujioka Fumio Taki	+81 3 5555 8761 +81 3 5555 8787
Non-Japanese London Translation	Jiang Jiang	+81 3 5555 8755
Head of Translation, Economic and Credit	Mariko Humphris	+44 20 7597 8327

DAIR <GO>

All of the research published by the London and New York research teams is available on our Bloomberg page at DAIR <GO>.

Access our research at:

http://www.uk.daiwacm.com/ficc-research/research-reports



Follow us

This document is produced by Daiwa Securities Co. Ltd and/or its affiliates and is distributed by Daiwa Capital Markets Europe Limited in the European Union, Iceland, Liechtenstein, Norway and Switzerland. Daiwa Capital Markets Europe Limited is authorised and regulated by The Financial Conduct Authority, is a member of the London Stock Exchange and an exchange participant of Eurox. Daiwa Capital Markets Europe Limited and its affiliates may, from time to time, to the extent permitted by law, participate or invest in, or be mandated in respect of, other transactions with the issuer(s) referred to herein, perform services for or solicit business from such issuer(s), and/or have a position or effect transactions in a particular issuer's securities or options thereof and/or may have acted as an underwriter during the past twelve months in respect of a particular issuer of its securities. In addition, employees of Daiwa Capital Markets Europe Limited and its affiliates may have positions and effect transactions in such securities or options and may serve as Directors of a particular issuer. Daiwa Capital Markets Europe Limited may, to the extent permitted by applicable UK law and other applicable law or regulation, effect transactions in securities of a particular issuer before this material is published to recipients.

This publication is intended for investors who are not Retail Clients in the United Kingdom within the meaning of the Rules of the FCA and should not therefore be distributed to such Retail Clients in the United Kingdom. Should you enter into investment business with Daiwa Capital Markets Europe's affiliates outside the United Kingdom, we are obliged to advise that the protection afforded by the United Kingdom regulatory system may not apply; in particular, the benefits of the Financial Services Compensation Scheme may not be available.

Daiwa Capital Markets Europe Limited is part of Daiwa Securities Group Inc. Daiwa Securities Group Inc., its subsidiaries or affiliates, or its or their respective directors, officers and employees from time to time have trades as principals, or have positions in, or have other interests in the securities of the company under research including market making activities, derivatives in respect of such securities or may have also performed investment banking and other services for the issuer of such securities. Daiwa Securities Group Inc., its subsidiaries or affiliates do and seek to do business with the company(s) covered in this research report. Therefore, investors should be aware that a conflict of interest may exist.

Daiwa Capital Markets Europe Limited has in place organisational arrangements for the prevention and avoidance of conflicts of interest. Our conflict management policy is available at http://www.uk.daiwacm.com/about-us/corporate-governance-regulatory. Regulatory disclosures of investment banking relationships are available at http://www.us.daiwacm.com/.

The statements in the preceding paragraphs are made as of December 2020.



Explanatory Document of Unregistered Credit Ratings

In order to ensure the fairness and transparency in the markets, Credit Rating Agencies became subject to the Credit Rating Agencies' registration system based on the Financial Instruments and Exchange Act. In accordance with this Act, in soliciting customers, Financial Instruments Business Operators, etc. shall not use the credit ratings provided by unregistered Credit Rating Agencies without informing customers of the fact that those Credit Rating Agencies are not registered, and shall also inform customers of the significance and limitations of credit ratings, etc.

■ The Significance of Registration

Registered Credit Rating Agencies are subject to the following regulations:

- 1) Duty of good faith.
- 2) Establishment of control systems (fairness of the rating process, and prevention of conflicts of interest, etc.).
- 3) Prohibition of the ratings in cases where Credit Rating Agencies have a close relationship with the issuers of the financial instruments to be rated, etc.
- 4) Duty to disclose information (preparation and publication of rating policies, etc. and public disclosure of explanatory documents).

In addition to the above, Registered Credit Rating Agencies are subject to the supervision of the Financial Services Agency ("FSA"), and as such may be ordered to produce reports, be subject to on-site inspection, and be ordered to improve business operations, whereas unregistered Credit Rating Agencies are free from such regulations and supervision.

■ Credit Rating Agencies

The Name of the Credit Rating Agencies group, etc

The name of the Credit Rating Agencies group: S&P Global Ratings ("Standard & Poor's")

The name and registration number of the Registered Credit Rating Agency in the group: S&P Global Ratings Japan Inc. (FSA commissioner (Rating) No.5)

How to acquire information related to an outline of the rating policies and methods adopted by the person who determines Credit Ratings

The information is posted under "Unregistered Rating Information" (http://www.standardandpoors.co.jp/unregistered) in the "Library and Regulations" section on the website of S&P Global Ratings Japan Inc. (http://www.standardandpoors.co.jp)

Assumptions, Significance and Limitations of Credit Ratings

Credit ratings assigned by Standard & Poor's are statements of opinion on the future credit quality of specific issuers or issues as of the date they are expressed and they are not indexes which show the probability of the occurrence of the failure to pay by the issuer or a specific debt and do not guarantee creditworthiness. Credit ratings are not a recommendation to purchase, sell or hold any securities, or a statement of market liquidity or prices in the secondary market of any issues.

Credit ratings may change depending on various factors, including issuers' performance, changes in external environment, performance of underlying assets, creditworthiness of counterparties and others. Standard & Poor's conducts rating analysis based on information it believes to be provided by the reliable source and assigns credit ratings only when it believes there is enough information in terms of quality and quantity to make a conclusion. However, Standard & Poor's does not perform an audit, due diligence or independent verification of any information it receives from the issuer or a third party, or guarantee its accuracy, completeness or timeliness of the results by using the information. Moreover, it needs to be noted that it may incur a potential risk due to the limitation of the historical data that are available for use depending on the rating.

This information is based on information Daiwa Securities Co. Ltd. has received from sources it believes to be reliable as of March 7th, 2017, but it does not guarantee accuracy or completeness of this information. For details, please refer to the website of S&P Global Ratings Japan Inc. (http://www.standardandpoors.co.jp)

The Name of the Credit Rating Agencies Group, etc

The name of the Credit Rating Agencies group: Moody's Investors Service ("MIS")
The name and registration number of the Registered Credit Rating Agency in the group: Moody's Japan K.K. (FSA commissioner (Rating) No.2)

How to acquire information related to an outline of the rating policies and methods adopted by the person who determines Credit Ratings

The information is posted under "Unregistered Rating explanation" in the section on "The use of Ratings of Unregistered Agencies" on the website of Moody's Japan K.K. (The website can be viewed after clicking on "Credit Rating Business" on the Japanese version of Moody's website (https://www.moodys.com/pages/default_ja.aspx)

Assumptions, Significance and Limitations of Credit Ratings

Credit ratings are Moody's Investors Service's ("MIS") current opinions of the relative future credit risk of entities, credit commitments, or debt or debt-like securities. MIS defines credit risk as the risk that an entity may not meet its contractual, financial obligations as they come due and any estimated financial loss in the event of default. Credit ratings do not address any other risk, including but not limited to: liquidity risk, market value risk, or price volatility. Credit ratings do not constitute investment or financial advice, and credit ratings are not recommendations to purchase, sell, or hold particular securities. No warranty, express or implied, as to the accuracy, timeliness, completeness, merchantability or fitness for any particular purpose of any such rating or other opinion or information, is given or made by MIS in any form or manner

Based on the information received from issuers or from public sources, the credit risks of the issuers or obligations are assessed. MIS adopts all necessary measures so that the information it uses in assigning a credit rating is of sufficient quality and from sources MIS considers to be reliable. However, MIS is not an auditor and cannot in every instance independently verify or validate information received in the rating process.

This information is based on information Daiwa Securities Co. Ltd. has received from sources it believes to be reliable as of April 16th, 2018, but it does not guarantee accuracy or completeness of this information. For details, please refer to the website of Moody's Japan K.K. (https://www.moodys.com/pages/default_ja.aspx)

[Fitch]

The Name of the Credit Rating Agencies group, etc

The name of the Credit Rating Agencies group: Fitch Ratings ("Fitch")
The name and registration number of the Registered Credit Rating Agency in the group: Fitch Ratings Japan Limited (FSA commissioner (Rating) No.7)

How to acquire information related to an outline of the rating policies and methods adopted by the person who determines Credit Ratings

The information is posted under "Outline of Rating Policies" in the section of "Regulatory Affairs" on the website of Fitch Ratings Japan Limited (https://www.fitchratings.com/site/japan)

Assumptions, Significance and Limitations of Credit Ratings

Ratings assigned by Fitch are opinions based on established criteria and methodologies. Ratings are not facts, and therefore cannot be described as being "accurate" or "inaccurate". Credit ratings do not directly address any risk other than credit risk. Credit ratings do not comment on the adequacy of market price or market liquidity for rated instruments. Ratings are relative measures of risk; as a result, the assignment of ratings in the same category to entities and obligations may not fully reflect small differences in the degrees of risk. Credit ratings, as opinions on relative ranking of vulnerability to default, do not imply or convey a specific statistical probability of default.

In issuing and maintaining its ratings, Fitch relies on factual information it receives from issuers and underwriters and from other sources Fitch believes to be credible. Fitch conducts a reasonable investigation of the factual information relied upon by it in accordance with its ratings methodology, and obtains reasonable verification of that information from independent sources, to the extent such sources are available for a given security or in a given jurisdiction. The assignment of a rating to any issuer or any security should not be viewed as a guarantee of the accuracy, completeness, or timeliness of the information relied on in connection with the rating or the results obtained from the use of such information. If any such information should turn out to contain misrepresentations or to be otherwise misleading, the rating associated with that information may not be appropriate. Despite any verification of current facts, ratings can be affected by future events or conditions that were not anticipated at the time a rating was issued or affirmed

For the details of assumption, purpose and restriction of credit ratings, please refer to "Definitions of ratings and other forms of opinion" on the website of Fitch Rating Japan Limited.

This information is based on information Daiwa Securities Co. Ltd. has received from sources it believes to be reliable as of September 27th, 2019, but it does not guarantee accuracy or completeness of this information. For details, please refer to the website of Fitch Rating Japan Limited (https://www.fitchratings.com/site/japan)

February 2020