Europe Economic Research 14 April 2021



Euro wrap-up

Overview

- Bunds made losses despite a drop in euro area industrial production and comments from ECB President Lagarde emphasising that monetary and fiscal policy support will be required "well into the recovery".
- Gilts also made losses on a quiet day for UK economic news.
- Thursday will bring final March inflation data from Germany, France and Italy ahead of the equivalent euro area figures and February trade report on Friday.

Chris Scicluna +44 20 7597 8326

Daily bond market movements			
Bond	Yield	Change	
BKO 0 03/23	-0.699	+0.012	
OBL 0 04/26	-0.608	+0.026	
DBR 0 02/31	-0.266	+0.028	
UKT 0 ¹ / ₈ 01/23	0.052	-0.013	
UKT 0 ¹ / ₈ 01/26	0.364	+0.014	
UKT 4¾ 12/30	0.804	+0.028	

*Change from close as at 4:30pm BST. Source: Bloomberg

Euro area

IP drop in February reflected temporary factors

Euro area industrial production suffered a setback in February. Having risen 0.8%M/M in January, industrial production (excluding construction) dropped 1.0%M/M to be down 1.6%Y/Y. Within the detail, weakness was widespread but led by capital goods, output of which dropped 1.9%M/M. Impacted by supply-chain disruption not least due to the semiconductor shortage, production of motor vehicles fell 5.2%M/M after declining 3.5%M/M in January to be down more than 23%Y/Y and explain a little more than half of the overall contraction in IP. Output of machinery and equipment also dropped, declining 1.9%M/M after rising 5.0%M/M in January. Production of intermediate items, including chemicals, fell 0.7%M/M after a flat start to the year. Output of durable consumer goods (-1.1%M/M) and non-durable consumer goods (-0.1%M/M) was also soft. And energy production fell for the first time since November, dropping 1.2%M/M. At the country level, German industrial production excluding construction dropped 1.8%M/M, with output of motor vehicles down 7.0%M/M and production of certain other items impacted by inclement weather. And French manufacturing output fell 4.6%M/M weighed by a fall of 8.3%M/M in production of motor vehicles and a steeper drop of 11.4%M/M in total transport equipment. Elsewhere, however, production was broadly flat in February in Italy and Spain. And it leapt 4.2%M/M in Ireland, with positive growth also registered in certain other smaller member states.

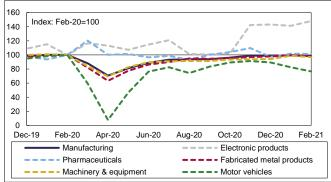
Sector likely rebounded in March with firm growth probably ahead in Q2

Despite the drop in February, euro area industrial production in the first two months of Q1 was still almost 1.0% above the average level in Q4. And surveys point to a strong end to the quarter for the sector. For example, the euro area manufacturing output PMI rose more than 5pts in March to a series high of 63.3. So, industrial production growth of more than 2%Q/Q in Q1 as a whole still looks feasible. With new orders (from at home and abroad) and backlogs of work continuing to trend higher while excess inventories have been reduced, further robust growth in the sector appears likely in Q2 too.

The coming two days in the euro area

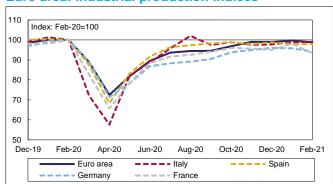
Looking ahead, Thursday will bring final German, French and Italian CPI data for March, with the euro area data due on Friday. Like the final Spanish estimates released today – which confirmed the 1.3ppt rise in the EU-harmonised HICP measure to a near two-year high of 1.2%Y/Y – these are expected to confirm the respective flash estimates. For the euro area, that would confirm that headline inflation rose 0.4ppt in March to a fourteen-month high of 1.3%Y/Y due to shifts in

Euro area: Manufacturing production by good



Source: Refinitiv and Daiwa Capital Markets Europe Ltd.

Euro area: Industrial production indices*

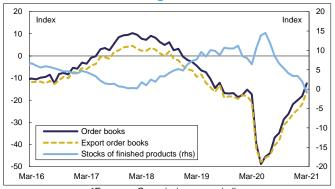


*Excluding construction. Source: Refinitiv and Daiwa Capital Markets Europe Ltd. Europe Euro wrap-up 14 April 2021



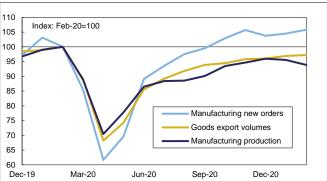
energy prices but the core rate remained unchanged at 0.9%Y/Y. Euro area goods trade data for February are also due on Friday along with final European new car registrations figures for March.

Euro area: Manufacturing orders & stocks*



*European Commission survey indices. Source: Refinitiv and Daiwa Capital Markets Europe Ltd.

Germany: Manufacturing output, orders and exports



Source: Refinitiv and Daiwa Capital Markets Europe Ltd.

UK

The coming two days in the UK

After a quiet day for economic news in the UK today, Thursday will bring the BoE's latest Credit Conditions Survey, while Friday again be quiet with no top-tier data due.

The next edition of the Euro wrap-up will be published on 16th April 2021



European calendar

Today's results							
Economi	c data						
Country		Release	Period	Actual	Market consensus/ <u>Daiwa forecast</u>	Previous	Revised
EMU	$\{ () \}_{i=1}^n \}$	Industrial production M/M% (Y/Y%)	Feb	-1.0 (-1.6)	-1.2 (-1.4)	0.8 (0.1)	-
Spain	(6)	Final CPI (EU-harmonised CPI) Y/Y%	Mar	1.3 (1.2)	1.3 (1.2)	0.0 (-0.1)	-
Auctions	5						
Country		Auction					
Germany		Sold €1.29bn of 1.25% 2048 bonds at an average yield of 0.22%	Ď				
UK	20	Sold £600mn of 0.125% 2051 inflation-linked bonds at an average	ge yield of	-1.979%			

Source: Bloomberg and Daiwa Capital Markets Europe Ltd.

Tomorrow	v's releas	es			
Economic	data				
Country	GMT	Release	Period	Market consensus/ <u>Daiwa forecast</u>	Previous
Germany	07.00	Final CPI (EU-harmonised CPI) Y/Y%	Mar	1.7 (2.0)	1.3 (1.6)
France	07.45	Final CPI (EU-harmonised CPI) Y/Y%	Mar	1.1 (1.4)	0.6 (0.8)
Italy	09.00	Final CPI (EU-harmonised CPI) Y/Y%	Mar	0.5 (0.6)	0.3 (1.0)
Auctions	and events	•			
UK 📱	09.30	BoE publishes Q221 Credit Conditions Survey			

Source: Bloomberg and Daiwa Capital Markets Europe Ltd.

Economic	data				
Country	GMT	Release	Period	Market consensus/ <u>Daiwa forecast</u>	Previous
EMU	○ 07.00	EU27 new car registrations Y/Y%	Mar	-	-19.3
	() 10.00	Final CPI (core) Y/Y%	Mar	1.3 (0.9)	0.9 (1.1)
	10.00	Trade balance €bn	Feb	22.0	24.2

Source: Bloomberg and Daiwa Capital Markets Europe Ltd.

Access our research blog at:

https://www.uk.daiwacm.com/ficc-research/recent-blogs

This research report is produced by Daiwa Securities Co. Ltd., and/or its affiliates and is distributed by Daiwa Capital Markets Europe Limited. Daiwa Capital Markets Europe Limited is authorised and regulated by The Financial Conduct Authority and is a member of the London Stock Exchange and Eurex Exchange. Daiwa Capital Markets Europe Limited and its affiliates may, from time to time, to the extent permitted by law, participate or invest in other financing transactions with the issuers of the securities referred to herein (the "Securities"), perform services for or solicit business from such issuers, and/or have a position or effect transactions in the Securities or options thereof and/or may have acted as an underwriter during the past twelve months for the issuer of such securities. In addition, employees of Daiwa Capital Markets Europe Limited and its affiliates may have positions and effect transactions in such securities or options and may serve as Directors of such issuers. Daiwa Capital Markets Europe Limited may, to the extent permitted by applicable UK law and other applicable law or regulation, effect transactions in the Securities before this material is published to recipients.

This publication is intended for investors who are MiFID 2 Professional (or equivalent) Clients and should not therefore be distributed to such Retail Clients. Should you enter into investment business with Daiwa Capital Markets Europe's affiliates outside the United Kingdom, we are obliged to advise that the protection afforded by the United Kingdom regulatory system may not apply; in particular, the benefits of the Financial Services Compensation Scheme may not be available.

Daiwa Capital Markets Europe Limited has in place organisational arrangements for the prevention and avoidance of conflicts of interest. Our conflict management policy is available at https://daiwa3.bluematrix.com/about-us/corporate-governance-regulatory. Regulatory disclosures of investment banking relationships are available at https://daiwa3.bluematrix.com/sellside/Disclosures.action.