Europe Economic Research 02 July 2021



Euro wrap-up

Overview

While euro area producer price inflation rose to a record high and Spanish unemployment fell the most on record, Bunds made gains as ECB President Lagarde noted downside risks posed by Covid-19's delta variant.

Gilts also made gains on a quiet end to the week for UK economic news.

The coming week will bring the account of the ECR's lune policy meeting.

 The coming week will bring the account of the ECB's June policymeeting as well as new data on UK GDP, euro area retail sales and German industrial orders and production.

Chris Scicluna +44 20 7597 8326

Daily bond market movements							
Bond	Yield	Change					
BKO 0 06/23	-0.679	-0.003					
OBL 0 04/26	-0.608	-0.017					
DBR 0 08/31	-0.238	-0.035					
UKT 0 ¹ / ₈ 01/23	0.061	-0.008					
UKT 0 ¹ / ₈ 01/26	0.314	-0.019					
UKT 4¾ 12/30	0.703	-0.025					

*Change from close as at 4:30pm BST. Source: Bloomberg

Euro area

Producer price inflation up to record high

On a relatively quiet end to the week for European economic news, May's producer price data were notable in flagging ongoing substantive cost pressures. In particular, euro area producer prices rose 1.3% M/M, a touch more than expected, the second highest monthly increase in more than a decade and indeed one beaten only twice before on the series. And that left producer prices up 9.6% Y/Y, the most since the introduction of the single currency. Prices of energy remained a keydriver, up 2.1% M/M and 25.1% Y/Y. However, even excluding that component, producer prices were up a chunky 0.9% M/M for a third successive month to be up 4.9% Y/Y, similarly a series high. With significant pressures in chemicals, metals, coke and refined petroleum products, intermediate goods prices were up a steep 1.8% M/M and 9.2% Y/Y. But increases of prices further along the supplychain were more measured. Prices of capital goods were up a moderate 0.4% M/M and 1.8% Y/Y. Consumer durables prices rose 0.3% M/M and 2.0% Y/Y, while those of non-durables were up 0.3% M/M and 1.9% Y/Y.

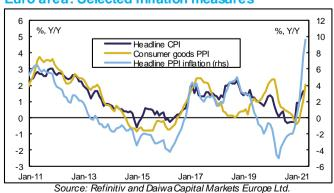
Surveys flag price pressures in countless sub-sectors

Producer price pressures have, of course, been evident for some time. And the top-tier surveys suggest they will persist for several months to come. For example, yes terday's final euro area manufacturing PMIs reported record readings on the input cost and output price indices. And respondents to the German ifo business climate survey flagged increasingly acute supply bottlenecks across a range of sub-sectors including various metal products (steel, aluminium and copper); wood items including pallets; plastics and other synthetic products; as well as the well-known challenges related to semiconductors and other electronic components. All participating firms in the furniture and textiles subsectors reported rising prices for materials over the past three months, and the situation was similar in several others, including rubber and plastics. So, unsurprisingly, the ifo survey reported expectations of further price increases in selling prices over the coming three months, with the respective survey index for manufactured goods up to a series high in June. Nevertheless, so far, the pass-through of increased costs to consumers has been relatively measured, with inflation of non-energy industrial goods up in June to 1.2% Y/Y – still well below the ECB's target – according to the flash data. Moreover, not least given base effects associated with oil prices and German policies, we suspect that producer price inflation will broadly level off over coming months before declining in early 2022. For the same reason, Christine Lagarde reminded in an interview with La Provence, published today, that the ECB still expects consumer price inflation to fall back from the start of next year. And she also noted the downside risks to the outlook for growth and inflation from Covid-19's delta variant, which is increasingly prevalent in the euro area.

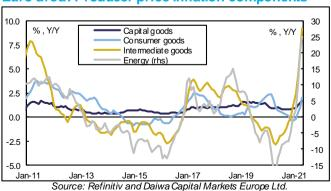
Record rise in Spanish employment in June

Following yesterday's upbeat labour market data from the euro area (for May) and Germany (for June), today's Spanish figures provided more good news. Indeed, the number of Spanish workers registered unemployed dropped by a record

Euro area: Selected inflation measures



Euro area: Producer price inflation components





amount in June, down more than 102k (on a seasonally adjusted basis) to 3.755mn, the lowest since March 2020. On an unadjusted basis, the number of registered unemployed fell by almost 167k, largely accounted for by a drop of more than 131k (almost 5% WM) in the number of jobless service sector workers as the tourist season got underway (Spain is now open to visitors fully vaccinated against Covid 19). The number of unemployed manufacturing and construction workers also fell. And the rise in employment of more than 200k on a seasonally adjusted basis was also a record, taking the total up to 19.267mn, the highest since February 2020 and just 212k below the pre-pandemic peak. At the end of May, Spain's ERTE government job retention scheme (supporting more than 500k workers), and the related programme for more than 400k self-employed workers, was extended to 30 September. It remains to be seen quite how strong the economic recovery will be at that point and thus quite how far Spanish unemployment will rise again as and when that support is finally brought to an end.

The week ahead in the euro area

Looking ahead, the coming week will kick off on Monday with further survey results in the shape of the final services PMIs for June and Sentix investor sentiment indices for July. Both surveys will be highly upbeat. Indeed, according to the flash estimates, the euro area services activity PMI rose 2.8pts to a 41-month high of 58.0, which took the composite PMI up 2.1pts to a fifteen-year high of 59.2. And if the national surveys are anything to go by, the Ltalian and Spanish PMIs, to be published for the first time, should be exceptionally strong too. German car registration and production figures for June should also be released on Monday. The following day, meanwhile, will bring euro area retail sales figures for May — which, thanks to strong growth in Germanyand France, are likely to more than reverse the drop of 3.1%MM in April — along with German factory orders data for the same month. And survey data due that day include the German ZEW indices for July and construction PMIs for June. German industrial production figures for May follow on Wednesday with overall growth at risk of being dragged down by ongoing weakness in the auto sector. The equivalent German goods trade data are due Thursday, with French and Italian IP numbers for the same month will come on Friday.

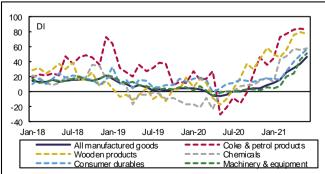
Beyond the economic data, the account of the ECB's <u>June monetary policy meeting</u> will be published on Thursday. At that meeting, the ECB published updated macroeconomic projections, which suggested among other things that current price pressures would be transitory, and thus committed to maintain net PEPP purchases over the coming three months at a significantly higher pace than at the start of the year. That policy decision was not, however, unanimous, and the account will therefore reflect the range of views among Governing Council members. Meanwhile, reports suggest that the Governing Council members will meet in the coming week for further discussions on the strategic policy review. But while news might emerge regarding some of the views of members on key issues under consideration – such as possible reforms to the ECB's inflation target – we do not expect any conclusions of the review to be announced just yet. In terms of ECB-speak, Executive Board member Isabel Schnabel will speak publicy tomorrow on the global economy, trade and business cycle and monetary policy, while ECB President Lagarde will speak on Fridayon a G20-related panel discussion on digitalization. Other speakers due include Bank of France Governor Villeroy de Galhau (Sunday), ECB Vice President de Guindos (Monday) and Spanish National Bank Governor Hernandez de Cos (Tuesday).

UK

The week ahead in the UK

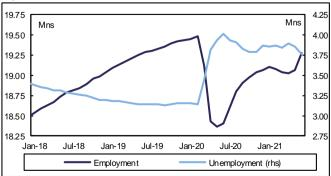
While it was a quiet end to the week in the UK with no new economic data published, the coming week will bring a handful of notable releases including the estimates of May's GDP, production and trade data, which are all due on Friday. After non-essential stores were able to reopen in April, further easing of restrictions – particularly those affecting hospitality and entertainments – occurred in May. So, although retail sales fell back 1.4% MM, services output is again set to lead overall economic growth in May, having risen a strong 3.4% MM in May. Manufacturing production (-0.3% MM) and mining and quarrying (-15.0% MM due to planned maintenance at oil fields) should rebound too. And so, having grown in excess of 2.0% MM in March and April, we expect GDP growth of 1.3% MM in May to leave the level of output about 2.5% below the February 2020 level.

Germany: ifo 3-month selling price expectations



Source: ifo institute, Refinitiv and Daiwa Capital Markets Europe Ltd.

Spain: Labour market indicators



Source: Refinitiv and Daiwa Capital Markets Europe Ltd.



Ahead of the GDP figures, Monday will bring the final services PMIs for June while the equivalent construction sector survey results are due the following day. According to the flash estimates, the services activity PMI fell 1.2pt in June to a still-elevated 61.7 to leave the composite PMI similarly down 1.2pts at 61.7. Among other data to come, June's new car registrations are also due Monday, while Q1 unit labour cost figures are due Wednesday. And Thursday will bring the RICS housing survey for June – which is likely to point to ongoing house price growth ahead – along with the BoE's latest quarterly credit conditions survey. In terms of BoE-speak, Governor Andrew Bailey will speak on Friday's G20-related panel discussion on digitisation.

Daiwa economic forecasts

		2020	20 2021				2022			
		Q4	Q1	Q2	Q3	Q4	Q1	2020	2021	2022
GDP growth, %, Q/Q							T			
Euro area	$\langle 0 \rangle$	-0.6	-0.3	1.2	2.4	1.2	1.0	-6.7	4.5	4.6
UK		1.3	-1.5	3.5	3.2	2.5	1.0	-9.8	6.6	6.2
Euro area										
Headline CPI	$\langle \langle \rangle \rangle$	-0.3	1.1	1.8	2.3	2.5	1.4	0.3	1.9	1.5
Core CPI	$\mathcal{A}_{i,j}^{(i)}(\lambda)$	0.2	1.2	0.9	1.2	1.5	0.8	0.7	1.2	1.3
UK										
Headline CPI	38	0.5	0.6	1.9	2.2	2.8	2.8	0.9	1.9	2.1
Core CPI	38	1.3	1.2	1.7	2.0	2.3	2.2	1.4	1.8	1.9
ECB										
RefiRate %	$\mathcal{C}(\mathbb{C})$	0.00	0.00	0.00	0.00	0.00	0.00	0.00	0.00	0.00
Deposit Rate %	$\mathcal{L}(\mathbb{D})$	-0.50	-0.50	-0.50	-0.50	-0.50	-0.50	-0.50	-0.50	-0.50
PEPP envelope* (€bn)	$= C_{i,j}^{(n)}(x)$	1850	1850	1850	1850	1850	1850	1850	1850	1850
BoE										
Bank Rate %	38	0.10	0.10	0.10	0.10	0.10	0.10	0.10	0.10	0.10
Bond purchases** (£bn)	38	895	895	895	895	895	895	895	895	895

*Monthly target €bn, end of period. **Monthly target £bn, end of period. Source: Bloomberg, ECB, BoE and Daiwa Capital Market s Europe Ltd.

European calendar

Economic da	ata					
Country	Release	Period	Actual	Market consensus/ <u>Daiwa forecast</u>	Prev ious	Revised
EMU	PPI W/M% (Y/Y%)	May	1.3 (9.6)	1.2 (9.5)	1.0 (7.6)	0.9 (-)
Spain	Unemploy ment change '000s	Jun	-166.9	-110	-129.4	-
Auctions						
Country	Auction					

Source: Bloomberg and Daiwa Capital Markets Europe Ltd.



The coming week's data calendar

Country		BST	Release	Period	Market consensus/ <u>Daiwa</u>	Previous
					forecast/actual	
			Monday 05 July 2021			
EMU		09.00	Final services (composite) PMI	Jun	58.0 (59.2)	55.2 (57.1)
		09.30	Sentix investor confidence	Jul	30.0	28.1
Germany		08.55	Final services (composite) PMI	Jun	58.1 (60.4)	52.8 (56.2)
		-	New car registrations* Y/Y%	Jun	-	37.2
France		08.50	Final services (composite) PMI	Jun	57.4 (57.1)	56.6 (57.0)
Italy		08.45	Services (composite) PMI	Jun	-	53.1 (55.7)
Spain	6	08.15	Services (composite) PMI	Jun	-	59.4 (59.2)
UK	26	09.00	New car registrations Y/Y%	Jun	-	674.1
	\geq	09.30	Final services (composite) PMI	Jun	61.7 (61.7)	62.9 (62.9)
			Tuesday 06 July 2021			
Euro area		08.30	Construction PMI	Jun	-	51.7
		10.00	Retail sales M/M% (Y/Y%)	May	4.2 (8.2)	-3.1 (23.9)
Germany		07.00	Factory orders M/M% (Y/Y%)	May	1.2 (59.4)	-0.2 (78.9)
		08.30	Construction PMI	Jun	-	44.5
		10.00	ZEW current assessment balance (expectations)	Jul	5.0 (75.0)	-9.1 (79.8)
France		08.30	Construction PMI	Jun	-	51.1
Italy		08.30	Construction PMI	Jun	-	58.3
Spain	6	08.00	Industrial production M/M% (Y/Y%)	May	0.4 (21.7)	1.2 (48.2)
UK	36	09.30	Construction PMI	Jun	64.0	64.2
			Wednesday 07 July 2021			
Germany		07.00	Industrial production M/M% (Y/Y%)	May	0.7 (17.7)	-1.0 (26.4)
Italy		09.00	Retail sales M/M% (Y/Y%)	May	3.0 (10.8)	-0.4 (30.4)
UK		09.30	Final output per hour Y/Y%	Q1	1.0	-0.7
	36	09.30	Unit labour costs Y/Y%	Q1	-	7.2
			Thursday 08 July 2021			
Germany		07.00	Trade balance €bn	May	15.1	15.2
France		-	Bank of France industrial sentiment	Jun	108	107
UK	36	00.01	RICS house price balance %	Jun	79	83
			Friday 09 July 2021			
France		07.45	Industrial production WM% (Y/Y%)	May	0.9 (21.7)	-0.1 (43.9)
		07.45	Manufacturing production M/M% (Y/Y%)	May	- (26.0)	-0.3 (49.3)
Italy		07.45	Industrial production WM% (Y/Y%)	May	0.3 (1.8)	1.8 (79.5)
UK	26	07.00	Monthly GDP M/M% (3M/3M)	May	<u>1.3 (3.7)</u>	2.3 (1.5)
		07.00	Industrial production WM% (Y/Y%)	May	1.5 (21.6)	-1.3 (27.5)
		07.00	Manufacturing production M/M% (Y/Y%)	May	1.0 (29.5)	-0.3 (39.7)
		07.00	Index of services WM% (3M/3M%)	May	1.6 (4.1)	3.4 (1.4)
		07.00	Construction output M/M% (Y/Y%)	May	1.0 (58.2)	-2.0 (77.9)
		07.00	Goods trade balance £bn	May	-11.1	-11.0

*Approximate date of release. Source: Bloomberg and Daiwa Capital Markets Europe Ltd.



The coming week's key events & auctions					
Country		BST	Event / Auction		
Monday 05 July 2021					
Euro area	$\mathcal{C}(\mathcal{C})$	10.00	ECB publishes bank interest rate statistics		
		18.00	ECB Vice President de Guindos speaks		
Tuesday 06 July 2021					
Euro area		08.00	ECB Gov erning Council member Hernandez de Cos speaks		
Germany		10.30	Auction: €400mn of 0.1% 2033 index-linked bonds		
		10.30	Auction: €200mn of 0.1% 2046 index-linked bonds		
UK	38	10.00	Auction: £2.75bn of 0.25% 2031 bonds		
	38	11.30	Auction: £1.5bn of 0.5% 2061 bonds		
Wednesday 07 July 2021					
Euro area		10.00	European Commission publishes Summer Economic Forecasts		
Germany		10.30	Auction: €5bn of 0% 2026 bonds		
UK	38	10.00	Auction: £600mn of 0.125% 2051 index-linked bonds		
Thursday 08 July 2021					
Euro area	$ \langle \langle \rangle \rangle $	12.30	ECB publishes account of 9-10 June monetary policy meeting		
UK	200	09.30	BoE publishes Bank Liabilities and Credit Conditions Surveys		
			Friday 09 July 2021		
Euro area		11.00	ECB President Lagarde on panel discussion on digitalisation and intangibles ahead of the G20 meeting		
UK	38	11.00	BoE Gov ernor Bailey on panel discussion on digitalisation and intangibles ahead of the G20 meeting		

Source: Bloomberg and Daiwa Capital Markets Europe Ltd.

Access our research blog at:

https://www.uk.daiwacm.com/ficc-research/recent-blogs

This research report is produced by Daiwa Securities Co. Ltd., and/or its affiliates and is distributed by Daiwa Capital Markets Europe Limited. Daiwa Capital Markets Europe Limited is authorised and regulated by The Financial Conduct Authority and is a member of the London Stock Exchange and Eurex Exchange. Daiwa Capital Markets Europe Limited and its affiliates may, from time to time, to the extent permitted by law, participate or invest in other financing transactions with the issuers of the securities referred to herein (the "Securities"), perform services for or solicit business from such issuers, and/or have a position or effect transactions in the Securities or options thereof and/or may have acted as an underwriter during the past twelve months for the issuer of such securities. In addition, employees of Daiwa Capital Markets Europe Limited and its affiliates may have positions and effect transactions in such securities or options and may serve as Directors of such issuers. Daiwa Capital Markets Europe Limited may, to the extent permitted by applicable UK law and other applicable law or regulation, effect transactions in the Securities before this material is published to recipients.

This publication is intended for investors who are MiFID 2 Professional (or equivalent) Clients and should not therefore be distributed to such Retail Clients. Should you enter into investment business with Daiwa Capital Markets Europe's affiliates outside the United Kingdom, we are obliged to advise that the protection afforded by the United Kingdom regulatory system may not apply, in particular, the benefits of the Financial Services Compensation Scheme may not be available.

Daiwa Capital Markets Europe Limited has in place organisational arrangements for the prevention and avoidance of conflicts of interest. Our conflict management policy is available at https://daiwa3.bluematrix.com/sellside/Disclosures.action. Regulatory disclosures of investment banking relationships are available at https://daiwa3.bluematrix.com/sellside/Disclosures.action.